Photon emission induced by elastic exciton-carrier scattering in semiconductor quantum wells

H. Ouerdane^{1, a}, R. Varache¹, M.E. Portnoi², and I. Galbraith³

¹ LASMEA, UMR CNRS-Université Blaise Pascal 6602, 24 Avenue des Landais, 63177 Aubière Cedex, France

² School of Physics, University of Exeter, Exeter EX4 4QL, UK

³ Physics, School of Engineering and Physical Sciences, Heriot-Watt University, Edinburgh EH14 4AS, UK

Received 15 June 2008 Published online 23 September 2008 – © EDP Sciences, Società Italiana di Fisica, Springer-Verlag 2008

Abstract. We present a study of the elastic exciton-electron $(X-e^-)$ and exciton-hole (X-h) scattering processes in semiconductor quantum wells, including fermion exchange effects. The balance between the exciton and the free carrier populations within the electron-hole plasma is discussed in terms of ionization degree in the nondegenerate regime. Assuming a two-dimensional Coulomb potential statically screened by the free carrier gas, we apply the variable phase method to obtain the excitonic wavefunctions, which we use to calculate the 1s exciton-free carrier matrix elements that describe the scattering of excitons into the light cone where they can radiatively recombine. The photon emission rates due to the carrier-assisted exciton recombination in semiconductor quantum-wells (QWs) at room temperature and in a low density regime are obtained from Fermi's golden rule, and studied for mid-gap and wide-gap materials. The quantitative comparison of the direct and exchange terms of the scattering process. This is confirmed by our analysis of the rates of photon emission induced by electron-assisted and hole-assisted exciton recombinations.

PACS. 71.35.-y Excitons and related phenomena – 78.55.-m Photoluminescence, properties and materials – 78.55.Cr III-V semiconductors – 78.55.Et II-VI semiconductors – 78.67.De Quantum wells

1 Introduction

Scattering processes involving excitons are at the heart of a wide range of phenomena in semiconductor optics. Excitons are often treated as elementary bosons, but the complexity of the scattering problem obviously lies in their composite nature: excitons are Coulomb-correlated quasiparticles made of two fermions, a conduction band electron and a valence band hole. It is only recently that a many-body theory of exciton scattering was put on firm grounds in a series of papers by Combescot et al. (see e.g. Refs. [1,2] and references therein). Their formalism, based on fermion commutation techniques, allows one to calculate correctly the scattering matrix elements as well as the transition rates of two excitons. In the present paper, we are only concerned with the simpler problem of excitoncarrier scattering, i.e. a 3-body problem with well defined interaction potentials between the three scattering partners, including exchange effects explicitly. More precisely, we are interested in exciton-free carrier scattering in III–V GaAs-based and II–VI ZnSe-based quantum-well systems.

Early investigations of the microscopic mechanisms yielding low lasing thresholds and high optical gain in bulk semiconductor lasers included detailed theoretical and experimental studies of radiative recombination involving exciton scattering. Various scattering processes including X-X, X-LO-phonon, $X-e^{-}$ scattering [3-5] and X-hscattering [4,5] were studied and compared, and it was reported that $X - e^{-}$ scattering is a process yielding important optical gain in bulk materials [3-5]. In particular, Haug and co-workers gave a detailed study of the temperature dependence of the lasing thresholds for each of the scattering process [4,5]. Later, Feng and Spector studied the exciton-free carrier elastic and inelastic scatterings in quantum wells to compute the related cross sections and exciton linewidths, but they did not account for carrier exchange in their analysis [6]. Here, the aim of our work is two-fold: first we want to compare the respective contributions of the direct and the exchange terms to the scattering matrix elements; then we want to study quantitatively the exchange term dependence on the carrier effective mass and its impact on carrier-assisted exciton radiative recombination in quantum wells.

^a Now at: CIMAP, UMR CEA-CNRS-ENSICAEN-Univ. de Caen Basse Normandie, BP 5133, 14070 Caen, France e-mail: ouerdane@ganil.fr

The interest for extensive studies of photoluminescence (PL) spectra [7-22] lies in the fact that they are useful to study a rich variety of phenomena in semiconductor physics and allow non-destructive characterization of semiconductors. In the case of mixed exciton/electronhole plasmas, many processes occur that contribute to PL spectra. These processes include: direct exciton recombination, electron-hole recombination and several scattering processes involving quasi-particles such as excitons, phonons and excited carriers. The importance of each contribution to PL depends on the thermodynamic properties of the plasma and hence on the excitation conditions as well as the type of material under consideration that determine the populations and temperatures of each quasiparticle gas. Moreover, the dimensionality of the system is also of great importance since quantum confinement not only enhances the effective strength of the Coulomb interaction between the carriers, but changes drastically the density of states of the particles.

Early works by Kubo, Martin and Schwinger (KMS) [23,24] suggest that in quasi-equilibrium the intensity of PL is proportional to the absorption coefficient times the Bose distribution describing the photon gas interacting with the semiconductor medium. Detailed studies of the excitonic resonance features and their dynamics through PL spectra based on the KMS approach led to the interpretation of the build-up of the excitonic resonance below the gap as direct evidence of excitonic formation on the sub-nanosecond timescale, see e.g. references [9, 14, 16]. However, calculations by Kira et al. [17,18] clearly show that there is no straightforward connection between exciton formation and the presence of an excitonic peak in the emission: free plasma emission can occur at the exciton energy. Galbraith et al. [19] reported later on the existence of luminescence at the exciton energy in GaAs-based multiple quantum well, consistent with the theoretical work of Kira et al. [17,18], and Chatterjee et al. [20] identified conditions under which the PL emission at the exciton resonance after excitation in the continuum is dominated by the free electron-hole plasma or by an incoherent exciton population at low temperature (but they could not determine experimentally the fraction of excitons contributing to PL). This contradicts the findings reported by Szczytko et al. [21] who claimed that excitons provide the dominant contribution to the luminescence signals at the exciton energy, and concluded that for densities, temperatures, and time scales actually used in time-resolved experiments the Coulomb correlated plasma contribution may be neglected. The conclusion on the role of a finite exciton population based on the results obtained from simple rate equations used by Szczytko et al. may require further investigation to be confirmed, but models that take into account the existence of a finite population of excitons in excited QWs deserve nonetheless attention.

In our model, we assume that the exciton and carrier populations at room temperature in a low density regime have reached thermodynamic equilibrium. During the course of the scattering process, an exciton leaves its initial state and reaches the photon line before radiative

recombination, transferring its momentum to its scattering partner, a free carrier. The exciton-electron scattering was found to be an important mechanism producing photoluminescence in bulk materials [3-5,15] and optical gain in thin films [22]. It is thus of interest to investigate this mechanism in mid-gap and wide-gap quantum wells, and also obtain further insight by including the exciton-hole scattering in the analysis. Therefore, the object of the present work is not the calculation of the full PL spectra for which a full microscopic theory [17,18,20] is required, but the quantitative study of the relative importance of $X-e^-$ and X-h scattering mechanisms, including exchange. Direct exciton recombination, known to yield a strong emission at exciton energy [10,11], as well as scattering processes other than that of excitons with free carriers are beyond the scope of the present work and hence are not included in the paper.

A complete treatment of the balance between bound excitonic states, scattering states and free carriers is a difficult problem that has attracted attention for several years [25-31]. In the case of QWs, advances were made in reference [30] where the degree of ionization, α , of a non-degenerate two-dimensional (2D) electronhole plasma was calculated as the ratio n^0/n of the density of free carriers, n^0 , to the total plasma density, $n = n^0 + n^{corr}$ where n^{corr} is the density of Coulomb correlated carriers [26]. To account for occupation of scattering states and overlap of exciton wavefunctions at moderate and high densities this concept was further refined in reference [31], so that the definition of α is given by $\alpha = 1 - n_{ab}/n_a$, where n_a is the total density of carriers of type a and n_{ab} originates from the interaction of carriers of type a with carriers of type b $(a \neq b)$. The ionization degree is now formulated in terms of elementary excitations (electrons and holes). Note that in the low density limit, n_{ab} can be identified to the exciton density. The degree of ionization whose values are between 0 and 1, is both density and temperature dependent. Authors of reference [30] demonstrated that for wide-gap semiconductor quantumwells at room temperature, the equilibrium consists of an almost equal mixture of correlated electron-hole pairs and uncorrelated free carriers whereas this is not the case for mid-gap materials.

For a plasma temperature of 300 K, we ensure the occupation density is small enough (nondegenerate limit) to neglect phase-space filling effects. Under these conditions, the scattering between excitons and carriers involves mostly thermalized 1s excitons with a finite center of mass momentum and free carriers. This assumption is valid at room temperature and moderate densities where the 1s exciton population dominates all other Coulomb correlations in the electron-hole plasma. Calculations in an unscreened Coulomb potential with hydrogen atom-like exciton wavefunctions have been reported by Kavokin [32]. In the present work, the electron-hole bound states are computed assuming a statically screened Coulomb potential (whose asymptotic behavior permits the application of the variable phase method [33]).

In Section 2 we detail the basic assumptions made for the model of the interacting 2D electron-hole plasma and define the ionization degree. Section 3 is devoted to the derivation of the exciton wavefunctions from the variable phase theory. In Section 4 we calculate the excitonfree carrier scattering matrix elements that we include into Fermi's golden rule to compute the related emission rates. Numerical results are presented and discussed in Section 5, where photon emission rates induced by exciton-carrier scattering in ZnSe and GaAs QWs are compared.

2 Ingredients of the model

2.1 Underlying assumptions

In this work we assume the quantum-well structures to be ideal two-dimensional systems in a two-band model with parabolic dispersion, neglecting detail related to valence-band mixing. We consider a neutral low density, 2D plasma composed of interacting electrons and holes, at room temperature. We thereby remain in the Boltzmann regime defined by [34]:

$$n\lambda_{m_c}^2/g \ll 1,\tag{1}$$

where *n* is the 2D carrier density, $\lambda_{m_c} = (2\pi\hbar^2/m_c k_B T)^{1/2}$ the thermal wavelength and *g* the spin degeneracy of the confined carriers of effective mass m_c . For T = 300 K, equation (1) is satisfied for $n \ll 1.7 \times 10^{12}$ cm² for ZnSe-based QWs and $n \ll 7.2 \times 10^{11}$ cm² for GaAs-based QWs [30].

Due to spatial confinement of the carriers in QWs the Coulombic interaction between electrons and holes is enhanced. However, even at moderate plasma densities carrier-carrier interactions are weakened because of the density-dependent screening. Screening is one of the most important manifestations of the complex manybody interaction in the electron-hole plasma and the simplest approach is the use of the 2D statically screened potential [35]:

$$V_s(\rho) = \frac{e^2}{\epsilon} \int_0^\infty \frac{q J_0(q\rho)}{q+q_s} \, dq, \qquad (2)$$

where J_0 is the Bessel function; q_s , in the Boltzmann limit, is known as the 2D Debye-Hückel screening wavenumber (which depends on temperature and carrier density), ϵ is the static dielectric constant of the semiconductor and ρ the inter-carrier distance. Equation (2) describes the electron-electron and hole-hole repulsion; the attractive electron-hole potential is obtained by changing the overall sign.

The above integral may also be written in terms of special functions:

$$V_s(\rho) = \frac{e^2}{\epsilon} \left[\frac{1}{\rho} - \frac{\pi}{2} \left(\mathbf{H}_0(q_s \rho) - N_0(q_s \rho) \right) \right], \quad (3)$$

where N_0 and \mathbf{H}_0 are the Neumann and Struve functions respectively [36,37].

The total screening is the sum of electron and hole plasma screenings. As such we neglect the weak screening by neutral excitons.

2.2 The degree of ionization

In QWs where Coulomb forces are enhanced because of the spatial confinement of the electrons and holes, we expect a finite population of Coulomb correlated quasi-particles in the plasma even at room temperature. The balance between those correlations and the free carriers is obtained by calculating the degree of ionization, α [31]:

$$\alpha = 1 - \frac{n_{eh}}{n_e} = 1 - \frac{n_{eh}}{n_h}.$$
(4)

In the above equation, the total density of a carrier of type a is defined as [31]:

$$n_a = n_a^0 + n_{aa} + n_{ab}, (5)$$

where n_a^0 is the density of free carriers of type a and n_{aa} originates from the interaction between carriers of the same type (*ee* or hh). When α is close to unity, the thermodynamic properties of the electron-hole plasma are those of the ideal gas (defined by $\alpha = 1$). For lower values of the degree of ionization the thermodynamic properties of the plasma deviate from those of the ideal gas and Coulomb correlations have to be considered.

Detailed calculations of the degree of ionization and further discussion on the statistical mechanics of the 2D electron-hole plasma can be found in references [29–31]. Here we only stress that the degree of ionization is obtained from the calculation of the partition function of the 2D electron-hole plasma. Scattering state contributions to the partition function have to be considered in addition to the bound-state sum as a proper account of scattering eliminates singularities in thermodynamic properties of the non-ideal 2D gas caused by the emergence of additional bound states as the strength of the attractive potential is increased. Inclusion of the scattering states also leads to a strong deviation from the standard law of mass action. Additionally, note that exchange between carriers within the electron-hole plasma is taken into account in the calculation of the electron-electron and hole-hole parts of the partition function [30].

The ionization degrees, α_{GaAs} and α_{ZnSe} , are shown as functions of plasma density n on Figure 1 for GaAs and ZnSe quantum-wells at temperature T = 300 K. In the nondegenerate regime, the function $\alpha_{\text{GaAs}}(n)$ is monotonic whereas $\alpha_{\text{ZnSe}}(n)$ exhibits a minimum at low density. The presence of the minimum is due to the influence of Coulomb screening on the density dependence of the ionization degree: at very low density screening is negligible and n_a^{corr} is proportional to the square of the total plasma density so α is a decreasing function of n; however with n increasing further, plasma screening becomes more and more important and hence reduces the strength

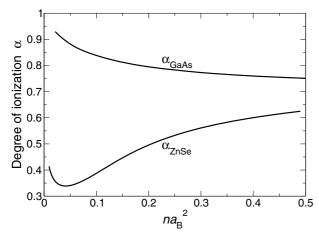


Fig. 1. Ionization degree evaluated for GaAs and ZnSe quantum wells in the Boltzmann regime for T = 300 K, as a function of the 2D plasma density scaled to the square of the excitonic Bohr radius, a_B .

of Coulomb correlations so n_a^{corr} is a decreasing function of n and α increases. This density dependence is more dramatic in ZnSe QWs where Coulomb forces are much stronger than they are in GaAs QWs. Note that $\alpha_{\text{GaAs}}(n)$ and $\alpha_{\text{ZnSe}}(n)$ not only differ qualitatively but also quantitatively: in GaAs QWs the electron-hole plasma is dominated by free carriers whereas it contains comparable densities of correlations and free carriers in ZnSe QWs. Knowledge of the degree of ionization is of great importance as the emission mechanisms depend on the nature of the plasma. For further detail see reference [30].

3 Two-dimensional exciton wavefunction

In this section we calculate the wavefunction of an electron-hole bound state in the statically screened potential, equation (2). We suppose that the interaction between the two particles depends only on the relative distance $\rho = |\mathbf{r}_e - \mathbf{r}_h|$, and we split the problem into two parts: the study of the relative motion of the two particles and the study of the motion of the center of mass which does not depend on the interaction. The total Hamiltonian can then be written as: $\hat{H}_{tot} = \hat{H}_{cm} + \hat{H}_{rel}$. To study the relative motion problem we apply the variable phase method of scattering theory, neglecting the intrinsic spin effects.

The Schrödinger equation for the radial wavefunction of the relative motion has the following form:

$$\left[\frac{d^2}{d\rho^2} + \frac{1}{\rho}\frac{d}{d\rho} + \kappa^2 - U(\rho) - \frac{m^2}{\rho^2}\right] R_{m,\kappa}(\rho) = 0, \quad (6)$$

for a given value of m, the azimuthal quantum number and where $k^2=2m_rE/\hbar^2, m_r^{-1}=m_e^{-1}+m_h^{-1},$ and $U(\rho)=2m_rV_s(\rho)/\hbar^2.$

For the bound states, the energy E is negative and we introduce the imaginary wavenumber $k = i\kappa$. As the potential vanishes at large distances, the solution of the radial equation equation (17) can be approximated for large ρ by the solution of the free Bessel equation, which is a linear combination of the modified Bessel functions of the first and second kind. Then, the solution of the radial Schrödinger, equation (17), can be written as follows [30]:

$$R_{m,\kappa}(\rho) = A_m \left(I_m(\kappa\rho) \cos\eta_m + \frac{2}{\pi} K_m(\kappa\rho) \sin\eta_m \right),$$
(7)

where $I_m(\kappa\rho)$ and $K_m(\kappa\rho)$ are the modified Bessel functions of the first and second kinds respectively while the phase shift η_m characterises their admixture and A_m is the wavefunction amplitude.

To solve the problem for all ρ , not just $\rho \to \infty$, the phase shift η_m and the amplitude A_m are both considered not as constants but as explicit functions of ρ and κ in the 2D formulation of the variable phase method [33]. Following reference [30], we insert equation (7) into (6) and find that the phase shift satisfies the following first order, non-linear differential equation of the Ricatti type:

$$\frac{d}{d\rho}\eta_{m,\kappa}(\rho) = -\frac{\pi}{2} \rho U(\rho)$$
$$\times \left(I_m(\kappa\rho)\cos\eta_{m,\kappa}(\rho) + \frac{2}{\pi} K_m(\kappa\rho)\sin\eta_{m,\kappa}(\rho)\right)^2. (8)$$

Equation (8) is called the phase equation and should be solved with the boundary condition: $\eta_{m,\kappa}(0) = 0$, thus ensuring that the radial function does not diverge at $\rho = 0$. For the bound states the diverging solution vanishes, thus implying the asymptotic condition:

$$\lim_{\rho \to \infty} \eta_{m,\kappa}(\rho) = (\nu - 1/2)\pi, \tag{9}$$

where ν enumerates the bound states for a given *m*. The number of non-zero nodes of the radial wave function is given by $\nu - 1$.

Similarly the amplitude $A_{m,\kappa}(\rho)$ satisfies the following equation:

$$\frac{d}{d\rho} A_{m,\kappa}(\rho) = \frac{I_m(\kappa\rho)\sin\eta_{m,\kappa}(\rho) - \frac{2}{\pi} K_m(\kappa\rho)\cos\eta_{m,\kappa}(\rho)}{I_m(\kappa\rho)\cos\eta_{m,\kappa}(\rho) + \frac{2}{\pi} K_m(\kappa\rho)\sin\eta_{m,\kappa}(\rho)} \times A_{m,\kappa}(\rho) \frac{d}{d\rho} \eta_{m,\kappa}(\rho),$$
(10)

which is coupled to the phase equation, equation (8), whose solution is computed first.

The total bound exciton wavefunction is hence given by the product of the relative wavefunction

$$\psi_{m,\kappa}(\rho,\varphi) = \left(I_m(\kappa\rho)\cos\eta_{m,\kappa}(\rho) + \frac{2}{\pi} K_m(\kappa\rho)\sin\eta_{m,\kappa}(\rho) \right) \\ \times A_{m,\kappa}(\rho)e^{im\varphi}, \tag{11}$$

exciton center and the of mass motion waveplane function characterized the by wave $\phi_{m{k}_{cm}}(m{R}) = \exp(-im{k}_{cm}\cdotm{R})/\sqrt{\mathcal{A}}, \text{ where } m{R} = (m_em{r}_e +$ $(m_h \boldsymbol{r}_h)/(m_e + m_h)$ is the exciton center of mass coordinate, r_e and r_h the carrier coordinates , \mathcal{A} is the surface area of the 2D system and $k_{cm} = \sqrt{2ME_{cm}}/\hbar$ the exciton center of mass momentum. Calculation of the scattering states is detailed in reference [30].

4 Photon emission induced by exciton-carrier scattering

4.1 The scattering matrix elements

In this section we are concerned with the scattering of 1s excitons with free carriers: the excitons transfer their momenta and energies to the free carriers and reach the photon line where they recombine and thus emit a photon. Two possible spin configurations should be considered: depending on its total spin state an exciton may or may not radiatively recombine because of selection rules. In the $X-e^{-}$ scattering process, the triplet state is defined with parallel electron spins and the singlet state with antiparallel electron spins (the same obviously applies for hole spins in the case of X-h scattering). If, for instance, the exciton spin is +1, the exciton is said to be bright and if it is +2, the exciton is dark. Therefore, exchange between the free carrier and the bound carrier changes the nature of the exciton in the singlet configuration, while the total exciton spin is conserved in the triplet configuration.

The carriers interact via the screened potentials defined in equation (2) and the matrix element V_{scat}^{cX} , $c \equiv e, h$, can be written as a sum (difference) of a direct term V_{dir}^{cX} and an exchange term V_{exch}^{cX} in the triplet (singlet) configuration:

$$V_{scat}^{cX}(\boldsymbol{k}_{cm}, \boldsymbol{k}_2) = V_{dir}^{cX}(\boldsymbol{k}_{cm}) \pm V_{exch}^{cX}(\boldsymbol{k}_{cm}, \boldsymbol{k}_2).$$
(12)

As shown in Appendix A, in the case of exciton-electron scattering:

$$V_{dir}^{eX} = \frac{e^2}{2\epsilon_0 \epsilon_{\rm r}} \frac{R_{0,\kappa}^2(\gamma_h k_{cm}) - R_{0,\kappa}^2(\gamma_{\rm e} k_{cm})}{k_{cm} + q_s},\qquad(13)$$

and

$$\begin{aligned} V_{exch}^{eX} &= \frac{e^2}{2\epsilon_0\epsilon_r} \left(\widetilde{R}_{0,\kappa} (\boldsymbol{k}_2 + \gamma_h \boldsymbol{k}_{cm}) \int \frac{\widetilde{R}_{0,\kappa} (-\boldsymbol{k}_2 - \boldsymbol{q})}{q + q_s} d\boldsymbol{q} \right. \\ &+ \int \frac{\widetilde{R}_{0,\kappa} (-\boldsymbol{k}_2 - \boldsymbol{q}) \widetilde{R}_{0,\kappa} (\boldsymbol{k}_2 + \gamma_h \boldsymbol{k}_{cm} + \boldsymbol{q})}{q + q_s} d\boldsymbol{q} \\ &- \widetilde{R}_{0,\kappa} (\boldsymbol{k}_2) \int \frac{\widetilde{R}_{0,\kappa} (\boldsymbol{k}_2 + \gamma_h \boldsymbol{k}_{cm} - \boldsymbol{q})}{q + q_s} d\boldsymbol{q} \right), (14) \end{aligned}$$

where $\gamma_c = m_c/M$. Note that the minus sign before the third term in the equation above may change the overall sign of the exchange term when it is computed as a function of k_{cm} . To obtain these two terms for the exciton-hole scattering, one should simply swap the effective masses m_e and m_h where appropriate and change the overall sign.

In equations (13) and (14), the quantities \widehat{R}_0 and R_0^2 respectively denote the Fourier transforms of the m = 0radial wavefunction in equation (11) and its square. Since the free carriers wavefunctions are taken as plane waves, the direct term V_{dir}^{cX} , c = e, h, is independent of the scattering free carrier momentum \mathbf{k}_2 and only depends on the energy of the bound state characterized by the wavenumber κ , the effective masses of the carriers m_e and m_h , and the initial exciton momentum k_{cm} . We also find that $V_{dir}^{hX}(k_{cm}) = -V_{dir}^{eX}(k_{cm})$.

4.2 Emission rates

In this section we give the expressions of the excitoncarrier scattering contributions to the photon emission rates, $R_{eX}(\hbar\Omega)$ and $R_{hX}(\hbar\Omega)$. The expression for $R_{eX}(\hbar\Omega)$, derived from Fermi's golden rule, is taken from reference [3]:

$$R_{\rm eX}(\hbar\Omega) = \sum_{\boldsymbol{k}_{cm}} \sum_{\boldsymbol{k}_2} C_{\boldsymbol{k}_{cm},\boldsymbol{k}_2} N_{\boldsymbol{k}_{cm}} N_{\boldsymbol{k}_2}, \qquad (15)$$

with

$$C_{\boldsymbol{k}_{cm},\boldsymbol{k}_{2}} = \frac{2\pi}{\hbar} |V_{scat}|^{2} \left(\frac{4\pi\xi\hbar\Omega/E_{g}}{(1-\hbar^{2}\Omega^{2}/E_{g}^{2})^{2}+4\pi\xi} \right)$$
(16)

$$\times\delta\left(E_{X}-\hbar\Omega-\frac{\hbar^{2}}{2m_{e}}(k_{cm}^{2}+2\boldsymbol{k}_{cm}\cdot\boldsymbol{k}_{2})\right),$$

where $V_{scat}(k_{cm}, k_2)$ are the exciton-carrier scattering matrix elements given by equations (13) and (14), k_{cm} the exciton center of mass wavevector, and k_2 the free electron wavevector. The exciton and free carrier distributions, $N_{k_{cm}}$ and N_{k_2} , are:

$$N_{\boldsymbol{k}_{cm}} = \frac{2\pi\beta\hbar^2}{M} \ (1-\alpha)n \ \exp\left(-\beta \ \frac{\hbar^2 k_{cm}^2}{2M}\right), \qquad (17)$$

and

$$N_{\boldsymbol{k}_2} = \frac{2\pi\beta\hbar^2}{m_e}\alpha n \, \exp\left(-\beta \, \frac{\hbar^2 k_2^2}{2m_e}\right). \tag{18}$$

The coefficient ξ in equation (16) ensures that there is no divergence when the photon energy $\hbar\Omega$ is equal to the gap energy E_g . The exciton binding energy is E_b^X , so the total energy of an exciton is: $E_X = E_g - E_b^X + \hbar^2 k_{cm}^2/2M$, where $M = M_e + m_h$.

To proceed with the calculations we combine equations (15-18), which yields:

$$R_{eX}(\hbar\Omega) = \frac{2\pi}{\hbar} \frac{4\pi\xi\hbar\Omega/E_g}{(1-\hbar^2\Omega^2/E_g^2)^2 + 4\pi\xi}$$
(19)

$$\times \sum_{\boldsymbol{k}_{cm}} \frac{2\pi\beta\hbar^2}{M} (1-\alpha)n \exp\left(-\beta\frac{\hbar^2k_{cm}^2}{2M}\right)$$

$$\times \sum_{\boldsymbol{k}_2} \frac{2\pi\beta\hbar^2}{m_e} \alpha n \exp\left(-\beta\frac{\hbar^2k_2^2}{2m_e}\right)$$

$$\times |V_{scat}(\boldsymbol{k}_{cm}, \boldsymbol{k}_2)|^2 \delta\left(E_g - E_b^X + \frac{\hbar^2k_{cm}^2}{2M} - \hbar\Omega - \frac{\hbar^2}{2m_e}(k_{cm}^2 + 2\boldsymbol{k}_{cm} \cdot \boldsymbol{k}_2)\right),$$

for the exciton-electron scattering. The function $R_{hX}(\hbar\Omega)$ is formally identical to $R_{eX}(\hbar\Omega)$ in equation (19). The effective masses m_e and m_h have only to be changed where appropriate. The rates $R_{cX}(\hbar\Omega)$ depend explicitly on the degree of ionization, α , via the product $\alpha(1 - \alpha)$. This product is maximum for $\alpha = 1/2$, which means that for given thermodynamic conditions on temperature and density, $R_{cX}(\hbar\Omega)$, as defined above, is greater when the plasma is composed of a mixture of excitons and free carriers in equal proportions. As mentioned in Section 2.B, the nature of the electron-hole plasma in ZnSe QWs is closer to a plasma with $\alpha = 1/2$ than it is in GaAs QWs, and one should expect a more important contribution of exciton-carrier scattering to PL in ZnSe QWs. Note that very high proportion of excitons do not guarantee a great contribution to $R_{cX}(\hbar\Omega)$ either, as it would simply mean that there would not be enough free carriers to scatter with. The key point here is to have α close to 1/2.

For numerical purposes, the discrete sums are approximated by 2D integrals: $\sum_{\mathbf{k}} \longrightarrow \mathcal{A}/4\pi^2 \int d\mathbf{k}$. To evaluate the effects of exchange on the emission rates induced by exciton-carrier scattering, we first calculate $R_{cX}(\hbar\Omega)$, considering *only* the direct term of the scattering matrix elements. Note that, as shown in Appendix B, the numerical calculation of $R_{cX}(\hbar\Omega)$ is greatly simplified in this case since V_{dir}^{cX} does not depend on \mathbf{k}_2 (see Eq. (52)). Inclusion of the exchange terms in the calculation of $R_{cX}(\hbar\Omega)$ requires the full numerical computation of equation (19).

5 Numerical results

The materials parameters for GaAs-based quantum-wells are: $m_e = 0.067m_0$, $m_h = 0.46m_0$, where m_0 is the free electron mass, $\epsilon_r = 12$, $E_g = 1.45$ eV. For ZnSe we use: $m_e = 0.15m_0$, $m_h = 0.60m_0$, $\epsilon_r = 8.8$, $E_g = 2.7$ eV. As in reference [3] we take $\xi \approx 10^{-3}$. The ionization degree is evaluated at T = 300 K for various plasma densities given in Table 1. To study V_{scat}^{cX} as a function of the exciton center of mass wavevector, \mathbf{k}_{cm} , we fix the modulus of the free carriers wavevectors, \mathbf{k}_2 , evaluated from the mean velocity of the free carriers within the 300 K carrier gases. In GaAs QW, $k_2 = 2.32 a_B^{-1}$ and $k_2 = 6.07 a_B^{-1}$ for the electron and the hole respectively. In ZnSe QW, these values are $k_2 = 1.24 a_B^{-1}$ and $k_2 = 2.48 a_B^{-1}$.

5.1 The scattering matrix elements

To calculate the direct and exchange terms of the scattering matrix elements, equations (13) and (14), we need to compute first the relative motion part of the exciton wavefunction in the screened Coulomb potential from the numerical solution of equations (8) and (10) obtained with the variable phase approach. In Figure 2 the behavior of the direct terms of the scattering matrix elements versus k_{cm} is shown for two values of the plasma screening: $q_s a_B = 0.1$ and $q_s a_B = 1$, for both materials. In all cases the qualitative behavior of V_{dir}^{eX} is the same: $V_{dir}^{eX} = 0$ for $k_{cm} = 0$ since the exciton cannot scatter from $k_{cm} = 0$ to $k_{cm} = 0$; then, for small wavenumbers, V_{dir}^{eX} which is negative for all values of k_{cm} , decreases and reaches a minimum for $k_{cm} \approx 3a_B^{-1}$, which means that the location of the minimum mostly depends on the ratio of the electron and hole effective masses, and less on the screening parameter in the low density regime. For exciton center of mass

Table 1. Values of plasma screening parameter q_s scaled to the excitonic Bohr radius, and the corresponding densities n in $10^{11} cm^{-2}$ and degrees of ionization α , for ZnSe and GaAs QWs at T = 300 K. The exciton binding energies, $E_{\rm b}^{\rm X}$, are given in excitonic Rydbergs.

	GaAs		ZnSe		
$q_s a_B$	n	$\alpha(n)$	n	$\alpha(n)$	E_b^X
0.10	0.14	0.93	0.66	0.41	3.30
0.32	0.48	0.86	2.51	0.34	2.51
1.0	1.62	0.78	6.78	0.39	1.35

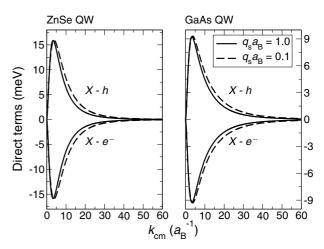


Fig. 2. Direct terms of the scattering matrix elements as functions of k_{cm} , describing the 1s exciton-carrier direct scattering within a screened Coulomb potential in ZnSe and GaAs quantum wells, in a low density regime at T = 300 K. For a given plasma screening V_{dir}^{hX} is the exact opposite of V_{dir}^{eX} .

momenta larger than 3 a_B^{-1} , $V_{scat}^{dir,e}$ is a monotonically increasing function of k_{cm} whose amplitude thus diminishes: the transfer of increasing large exciton center of mass momentum to its scattering partner is less likely. The matrix element V_{dir}^{eX} is, as expected, greater for low screening, but not in a dramatic way: in the low density regime the screening parameter remains small enough not to have a significant impact on the amplitude of V_{dir}^{eX} . The magnitude of V_{dir}^{eX} is also higher in ZnSe than it is in GaAs, reflecting the greater strength of Coulomb interaction in ZnSe. Note that if the electron and hole effective masses were equal, the electron-electron and electron-hole contributions to V_{dir}^{eX} would cancel exactly and the scattering amplitude would be zero for all k_{cm} . For a given plasma screening, the same comments apply to V_{dir}^{hX} , except that because of opposite signs, it is positive for all k_{cm} . The functions V_{dir}^{hX} and V_{dir}^{eX} reach their extrema for the same values of k_{cm} . Note that the extrema of V_{dir}^{cX} , $c \equiv e, h$, in both ZnSe-based and GaAs-based QWs, are reached for values of k_{cm} that are very close: here the material dependent effective masses have a limited influence on the behavior of the function $V_{dir}^{cX}(k_{cm})$.

We turn now to the study of the full scattering matrix elements, V_{scat}^{cX} , including the exchange terms. For discussion, the value of k_2 is taken as the thermally averaged

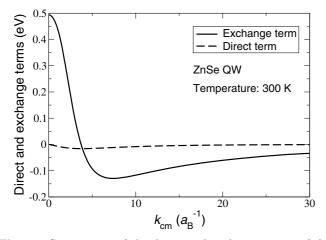


Fig. 3. Comparison of the direct and exchange terms of the $X-e^-$ scattering matrix elements as functions of k_{cm} in ZnSe for $q_s a_B = 0.1$.

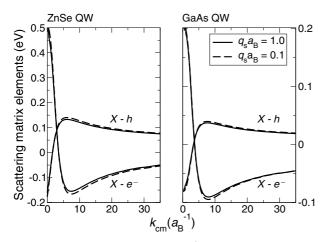


Fig. 4. Scattering matrix elements (approximated by the exchange terms) as functions of k_{cm} , describing the 1s excitoncarrier scattering within a screened Coulomb potential in ZnSe and GaAs quantum wells, in a low density regime at T = 300 K.

wavevector as introduced at the beginning of this section. A comparison of amplitudes of V_{dir}^{eX} and V_{exch}^{eX} is depicted in Figure 3. For a given value of k_2 , V_{exch}^{eX} is much greater than V_{dir}^{eX} . Exchange effects are therefore of importance even if the plasma is at room temperature. Another interesting observation is that unlike the direct term, the exchange term changes sign, thus reflecting the complex interplay of the Coulomb interactions between the three scattering partners. These results are consistent with the findings of Ramon et al. [38] in the case of electron-exciton scattering. Note that the calculations of Ramon et al. [38] were performed in the low temperature regime thus resulting in a greater amplitude of the exchange term at $k_{cm} \approx 0$.

The total scattering matrix elements can thus be safely approximated by the exchange terms as shown in Figure 4. For a given plasma screening, we find that the scattering matrix elements, V_{scat}^{eX} and V_{scat}^{hX} , are not the exact opposite of each other, unlike the direct terms. This originates

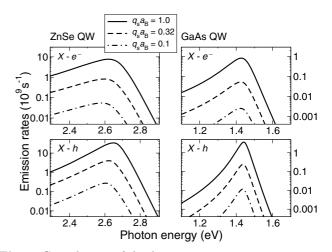


Fig. 5. Contribution of the direct 1s exciton-carrier scattering to the emission rates evaluated for ZnSe and GaAs QWs in the nondegenerate regime at T = 300 K. The corresponding values of the densities for the screening parameters are given in Table 1. The rates of photon emission induced by the direct exciton-hole scattering dominate those induced by the direct exciton-electron scattering in both materials, by one order of magnitude. Note the differing vertical scales.

from the non-trivial dependence of V^{cX}_{exch} on the free carriers wavevectors k_2 and the effective masses as can be seen in equation (14). For small and moderate exciton transferred momenta k_{cm} , the amplitudes of the scattering matrix elements V_{scat}^{hX} are smaller than those of V_{scat}^{eX} simply because the exchange effects are less important with larger effective mass. However, as the value of k_{cm} increases the amplitudes become comparable and we observe that they decrease in a slower fashion for V_{scat}^{hX} than for V_{scat}^{eX} . Because of their smaller effective mass, the electrons acquire a larger kinetic energy for a given value of the transferred momentum than the holes, which as a consequence diminishes the exchange effects for the lighter quasiparticles. The interplay between effective mass and transferred momentum thus has a non-trivial influence on the exchange term of the scattering matrix elements.

5.2 Contribution of exciton-carrier scattering to the emission rates

The numerical evaluation of equation (52) gives the 1s exciton-carrier direct scattering contributions to the emission rates, shown in Figure 5. For a given material the behavior of $R_{cX}(\hbar\Omega)$ reflects its complex density dependence via the factor $\alpha(n)(1 - \alpha(n))n^2$. Note that since the scattering matrix element does not depend dramatically on n it has a rather small influence on the emission rates: $R_{cX}(\hbar\Omega)$ is proportional to the square of V_{dir}^{cX} and while the amplitudes of V_{dir}^{cX} decrease as the plasma density increases, the function $R_{cX}(\hbar\Omega)$ is increasing significantly. It is also of interest to note that the magnitude of $R_{hX}(\hbar\Omega)$, induced by the direct term of the scattering matrix elements, is greater than $R_{eX}(\hbar\Omega)$ for comparable densities. This can be explained as follows: first, since the

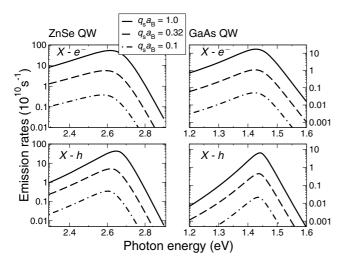


Fig. 6. Contribution of the 1s exciton-carrier scattering to the emission rates evaluated for ZnSe and GaAs QWs in the nondegenerate regime at T = 300 K. The corresponding values of the densities for the screening parameters are given in Table 1. Exchange has reversed the previously observed trend: it is now exciton-electron scattering that yields the highest photon emission rates in both materials. Note the differing vertical scales.

direct terms of the scattering matrix elements V_{dir}^{hX} and V_{dir}^{eX} have exactly the same magnitudes for a given carrier density, the X-e⁻ direct scattering channel is not favored despite the electron lighter effective mass; however, as can be seen from equation (52), $R_{cX}(\hbar\Omega)$ increases with increased carrier effective mass m_c (which can be found in the prefactor before the integral). Second, we checked that the function of photon energy, $\hbar\Omega$, resulting from the computation of the integral in equation (52) (without the prefactors) is greater in the case of X-h direct scattering near its maximum. This mass effect can be interpreted in terms of the two-dimensional density of states that is indeed greater for the hole gas than it is for the electron gas. Note that the emission spectra exhibit a thermal tail on the low energy side of the spectrum mirroring the free carriers distribution functions.

To calculate the emission rates, including exchange effects in the scattering process, from equation (19), we should, in principle, take the carrier spins into account and hence study both the singlet and triplet configurations. However, as clearly shown in Figure 4, the direct term is negligible compared to the exchange term. Therefore, the total scattering matrix elements can be very well approximated by the exchange term only in equation (12), and the spin configuration becomes irrelevant here, as observed by Ramon et al. [38]. In Figure 6, we find that the inclusion of exchange effects in our model reverses the trend that we observed above: the magnitude of $R_{eX}(\hbar\Omega)$ has increased dramatically and is now greater than that of $R_{hX}(\hbar\Omega)$. Exchange is therefore the mechanism that makes the $X-e^-$ scattering a more efficient process than X-h scattering to lead an exciton to the radiative cone

where photon emission occurs. Although of importance, exchange effects are indeed reduced for the holes, which are heavier (4 times and 7 times the electron effective mass in ZnSe and GaAs respectively). Comparing results obtained for ZnSe and GaAs, it appears clearly that, for a given plasma screening, the contribution of exciton-carrier scattering to the emission rates at room temperature is more important in ZnSe than it is in GaAs, whatever the scattering channel is, $X-e^-$ or X-h. This is first due to the fact that for a given plasma screening, the plasma density is higher in ZnSe QW than it is in GaAs QW; second, because of a smaller dielectric constant that yields a strong exciton binding energy in ZnSe QWs, the exciton population remain important at low and moderate carrier densities (more than 50 %) whereas the fraction of excitons in GaAs QWs remains modest (less than 20 %) and hence yield a lower carrier-assisted excitonic contribution to photon emission. The nature of the mixed exciton/electron-hole plasma is therefore of importance.

6 Summary and conclusion

We have computed the exciton-electron and exciton-hole scattering matrix elements and discussed their properties. We have considered the fermionic nature of the carriers through exchange effects, which have been found to be very important even in a dilute mixed exciton/electronhole plasma at room temperature. In these thermodynamic conditions the carrier-assisted radiative exciton recombination process has been investigated for GaAs-based and ZnSe-based quantum wells. For a given plasma screening, the emission rates due to elastic exciton-carrier scattering in ZnSe-based QWs are found to be one to two orders of magnitude greater than those in GaAs QWs. This is partly due to the fact that for the same value of plasma screening, the plasma density is greater in ZnSe QWs than it is in GaAs QWs, but more importantly, because of the lower ionization degree of the ZnSe QWs plasma. We have also found that in both systems the X-h scattering channel is a more efficient one in the case of *direct* scattering when the densities of electrons and holes are comparable. We attribute this essentially to the two-dimensional density of states which is greater for hole than for electron systems. The direct terms of the scattering matrix elements have been found to be negligible compared to the exchange terms. As a consequence, fermion exchange favors the $X-e^{-}$ scattering channel for the carrier-assisted radiative recombination.

We acknowledge support from the UK EPSRC. H. O. also acknowledges partial support from the Agence Nationale de la Recherche and from Science Foundation Ireland during his stay at the Tyndall National Institute, Cork, Ireland, where part of this work was done. H. O. is also pleased to thank Dr. Patrick Bogdanski for many fruitful discussions. M.E.P. acknowledges the hospitality of the ICCMP's staff and the financial support received from MCT and FINEP (Brazil).

Appendix A: Calculation of the scattering matrix elements

In this Appendix we show how the two terms of the scattering matrix elements whose expression is given below, are calculated in the case of exciton-electron scattering. We write $V_{scat}^{eX}(\boldsymbol{k}_{cm}, \boldsymbol{k}_2)$ as follows:

$$V_{\text{scat}}^{eX} = \frac{1}{2} \int d\boldsymbol{r}_1 d\boldsymbol{r}_2 d\boldsymbol{r}_h \left(\phi_{\boldsymbol{k}_2 + \boldsymbol{k}_{cm}}^{\dagger}(\boldsymbol{r}_2) \Psi_{0,\kappa,\boldsymbol{0}}^{\dagger}(\boldsymbol{0},\rho_{1h}) \right)$$

$$- \phi_{\boldsymbol{k}_1 + \boldsymbol{k}_{cm}}^{\dagger}(\boldsymbol{r}_1) \Psi_{0,\kappa,\boldsymbol{0}}^{\dagger}(\boldsymbol{0},\rho_{2h})$$

$$\times \left(V_s(\rho_{1h}) + V_s(\rho_{2h}) + V_s(\rho_{12}) \right)$$

$$\times \left(\Psi_{0,\kappa,\boldsymbol{k}_{cm}}(\boldsymbol{R}_1,\rho_{1h}) \phi_{\boldsymbol{k}_2}(\boldsymbol{r}_2) \right)$$

$$- \Psi_{0,\kappa,\boldsymbol{k}_{cm}}(\boldsymbol{R}_2,\rho_{2h}) \phi_{\boldsymbol{k}_1}(\boldsymbol{r}_1) \right),$$
(20)

where \mathbf{R}_1 and \mathbf{R}_2 are the exciton center of mass coordinates, r_1 and r_2 the electrons coordinates and r_h the hole coordinate. The relative distances are defined as follows: $\rho_{1h} = |\mathbf{r}_h - \mathbf{r}_1|, \ \rho_{2h} = |\mathbf{r}_h - \mathbf{r}_2| \text{ and } \rho_{12} = |\mathbf{r}_1 - \mathbf{r}_2|.$ Note that the attractive electron-hole interaction potentials $V_s(\rho_{1h})$ and $V_s(\rho_{2h})$ are negative and the repulsive electron-electron interaction potential $V_s(\rho_{12})$ is positive. Since we consider 1s exciton states only, the value of the projection of the angular momentum, m, is zero and we remove the explicit φ dependence from the expression of $\Psi_{0,\kappa,\boldsymbol{k}_{cm}}$. The initial state of the free electron is the plane wave $\phi_{\mathbf{k}}$ characterized by the wavevector $\mathbf{k}(=\mathbf{k}_1 \text{ or } \mathbf{k}_2)$, and its final state the plane wave $\phi_{k+k_{cm}}$ characterized by $\mathbf{k} + \mathbf{k}_{cm}$, where \mathbf{k}_{cm} is the exciton center of mass momentum that has been transferred during the scattering process. Equation (20) is similar to the expression in reference [32].

Starting from equation (20), the first step consists of identifying the relevant physical terms: the direct and exchange terms, V_{dir}^{eX} and V_{exch}^{eX} respectively. Calculations yield the following expressions:

$$V_{dir}^{eX} = \int d\left\{\boldsymbol{r}\right\} \phi_{\boldsymbol{k}2}^{\dagger} +_{\boldsymbol{k}_{cm}} (\boldsymbol{r}_2) \Psi_{0,\kappa,\boldsymbol{0}}^{\dagger}(\boldsymbol{0},\rho_{1h}) \left(V_s(\rho_{2h}) + V_s(\rho_{12})\right) \Psi_{0,\kappa,\boldsymbol{k}_{cm}}(\boldsymbol{R}_1,\rho_{1h}) \phi_{\boldsymbol{k}_2}(\boldsymbol{r}_2)$$
(21)

and

$$V_{exch}^{eX} = -\int d\left\{\boldsymbol{r}\right\} \phi_{\boldsymbol{k}_{2}+\boldsymbol{k}_{cm}}^{\dagger}(\boldsymbol{r}_{2}) \Psi_{0,\kappa,\boldsymbol{0}}^{\dagger}(\boldsymbol{0},\rho_{1h}) \qquad (22)$$
$$\times \left(V_{s}(\rho_{1h}) + V_{s}(\rho_{2h}) + V_{s}(\rho_{12})\right)$$
$$\times \Psi_{0,\kappa,\boldsymbol{k}_{cm}}(\boldsymbol{R}_{2},\rho_{2h}) \phi_{\boldsymbol{k}_{1}}(\boldsymbol{r}_{1}),$$

where $d\{r\} \equiv dr_1 dr_2 dr_h$ for ease of notations. An additional term V_{add} appears:

$$V_{add} = \int d\{\boldsymbol{r}\} \phi^{\dagger}_{\boldsymbol{k}_{2}+\boldsymbol{k}_{cm}}(\boldsymbol{r}_{2}) \Psi^{\dagger}_{0,\kappa,\boldsymbol{0}}(\boldsymbol{0},\rho_{1h}) \qquad (23)$$
$$\times V_{s}(\rho_{1h}) \Psi_{0,\kappa,\boldsymbol{k}_{cm}}(\boldsymbol{R}_{1},\rho_{1h}) \phi_{\boldsymbol{k}_{2}}(\boldsymbol{r}_{2}),$$

and before proceeding with the calculations of V_{dir}^{eX} and V_{exch}^{eX} , we show that $V_{add} = 0$. Recalling the explicit expression of the exciton wavefunction, $\Psi_{m,\kappa,\mathbf{k}_{cm}}$, in Section 3, the additional term may be rewritten as:

$$V_{add} = \int d\{\mathbf{r}\} \frac{e^{i(\mathbf{k}_{cm} + \mathbf{k}_2) \cdot \mathbf{r}_2}}{\mathcal{A}} R_{0,\kappa}^2(\rho_{1h}) V_s(\rho_{1h}) \times \frac{e^{i(\mathbf{k}_{cm} \cdot \mathbf{R}_1 - \mathbf{k}_2 \cdot \mathbf{r}_2)}}{\mathcal{A}}.$$
(24)

We define the Fourier transforms of the square of the relative motion part of the excitonic wavefunction, equation (18):

$$R_{0,\kappa}^{2}(\rho_{1h}) = \sum_{\boldsymbol{q}_{1}} \widetilde{R}_{0,\kappa}^{2}(\boldsymbol{q}_{1}) \ e^{i\boldsymbol{q}_{1}\cdot(\boldsymbol{r}_{h}-\boldsymbol{r}_{1})}$$
$$= \frac{\mathcal{A}}{4\pi^{2}} \int \widetilde{R}_{0,\kappa}^{2}(\boldsymbol{q}_{1}) \ e^{i\boldsymbol{q}_{1}\cdot(\boldsymbol{r}_{h}-\boldsymbol{r}_{1})} d\boldsymbol{q}_{1}, \quad (25)$$

and of the scattering potential $V_s(\rho_-)$:

$$V_{s}(\rho_{1h}) = \sum_{\boldsymbol{q}} \widetilde{V}_{s}(\boldsymbol{q}) \ e^{i\boldsymbol{q}\cdot(\boldsymbol{r}_{h}-\boldsymbol{r}_{1})}$$
$$= \frac{\mathcal{A}}{4\pi^{2}} \int \widetilde{V}_{s}(\boldsymbol{q}) \ e^{i\boldsymbol{q}\cdot(\boldsymbol{r}_{h}-\boldsymbol{r}_{1})} d\boldsymbol{q}, \qquad (26)$$

which we include into equation (24) to find:

$$V_{add} = \frac{1}{16\pi^4} \iint d\{\boldsymbol{r}\} d\{\boldsymbol{q}\} \widetilde{R_{0,\kappa}^2}(\boldsymbol{q}_1) \ \widetilde{V}_s(\boldsymbol{q})$$
$$\times e^{i\boldsymbol{k}_{cm}\cdot\boldsymbol{r}_2} e^{-i(\gamma_c \boldsymbol{k}_{cm}+\boldsymbol{q}_1+\boldsymbol{q})\cdot\boldsymbol{r}_1} \qquad (27)$$
$$\times e^{-i(\gamma_h \boldsymbol{k}_{cm}-\boldsymbol{q}_1-\boldsymbol{q})\cdot\boldsymbol{r}_h}.$$

where $d\{q\} \equiv dq_1 dq$, $\gamma_e = m_e/M$ and $\gamma_h = m_h/M$. Now, considering the identity $\int e^{iq \cdot \mathbf{r}} d\mathbf{r} = 4\pi^2 \delta(q)$, where δ denotes the Dirac function, the above integral reads:

$$V_{add} = \iint d\boldsymbol{r}_2 d\boldsymbol{q}_1 d\boldsymbol{q} \delta(\gamma_e \boldsymbol{k}_{cm} + \boldsymbol{q}_1 + \boldsymbol{q})$$
(28)

$$\times \delta(-\gamma_h \boldsymbol{k}_{cm} + \boldsymbol{q}_1 + \boldsymbol{q}) \ e^{i\boldsymbol{k}_{cm}\cdot\boldsymbol{r}_2} \widetilde{R_{0,\kappa}^2}(\boldsymbol{q}) \widetilde{V}_s(\boldsymbol{q}),$$
(29)

and, since $\int \delta(a-x)\delta(b-x)f(x) dx = 0$ when $a \neq b$, we finally find that $V_{add} = 0$.

A.1 The exchange term

We turn now to the exchange term V_{exch}^{eX} that we artificially decompose into three terms: $V_{exch}^{eX} = V_{exch,1}^{eX} + V_{exch,2}^{eX} + V_{exch,3}^{eX}$:

$$V_{exch,1}^{eX} = -\int d\boldsymbol{r}_1 d\boldsymbol{r}_2 d\boldsymbol{r}_h \ \phi_{\boldsymbol{k}_2+\boldsymbol{k}_{cm}}^{\dagger}(\boldsymbol{r}_2) \Psi_{0,\kappa,\boldsymbol{0}}^{\dagger}(\boldsymbol{0},\rho_{1h}) \\ \times V_s(\rho_{1h}) \ \Psi_{0,\kappa,\boldsymbol{k}_{cm}}(\boldsymbol{R}_2,\rho_{2h}) \phi_{\boldsymbol{k}_1}(\boldsymbol{r}_1), \tag{30}$$

$$V_{exch,2}^{eX} = -\int d\boldsymbol{r}_1 d\boldsymbol{r}_2 d\boldsymbol{r}_h \ \phi_{\boldsymbol{k}_2+\boldsymbol{k}_{cm}}^{\dagger}(\boldsymbol{r}_2) \Psi_{0,\kappa,\boldsymbol{0}}^{\dagger}(\boldsymbol{0},\rho_{1h}) \\ \times V_s(\rho_{2h}) \ \Psi_{0,\kappa,\boldsymbol{k}_{cm}}(\boldsymbol{R}_2,\rho_{2h}) \phi_{\boldsymbol{k}_1}(\boldsymbol{r}_1), \quad (31)$$

The European Physical Journal B

and

$$V_{\text{exch},3}^{\text{eX}} = -\int \mathrm{d}\boldsymbol{r}_1 d\boldsymbol{r}_2 d\boldsymbol{r}_h \ \phi_{\boldsymbol{k}_2 + \boldsymbol{k}_{cm}}^{\dagger}(\boldsymbol{r}_1) \Psi_{0,\kappa,\boldsymbol{0}}^{\dagger}(\boldsymbol{0},\rho_{1h}) \\ \times V_s(\rho_{12}) \ \Psi_{0,\kappa,\boldsymbol{k}_{cm}}(\boldsymbol{R}_2,\rho_{2h}) \phi_{\boldsymbol{k}_1}(\boldsymbol{r}_1).$$
(32)

In the same fashion as above we define the Fourier transforms:

$$R_{0,\kappa}(\rho_{1h}) = \sum_{\boldsymbol{q}_1} \widetilde{R}_{0,\kappa}(\boldsymbol{q}_1) \ e^{i\boldsymbol{q}_1 \cdot (\boldsymbol{r}_h - \boldsymbol{r}_1)}$$
$$= \frac{\mathcal{A}}{4\pi^2} \int \widetilde{R}_{0,\kappa}(\boldsymbol{q}_1) \ e^{i\boldsymbol{q}_1 \cdot (\boldsymbol{r}_h - \boldsymbol{r}_1)} d\boldsymbol{q}_1, \quad (33)$$

$$R_{0,\kappa}(\rho_{2h}) = \sum_{\boldsymbol{q}_2} \widetilde{R}_{0,\kappa}(\boldsymbol{q}_2) \ e^{i\boldsymbol{q}_2 \cdot (\boldsymbol{r}_h - \boldsymbol{r}_2)}$$
$$= \frac{\mathcal{A}}{4\pi^2} \int \widetilde{R}_{0,\kappa}(\boldsymbol{q}_2) \ e^{i\boldsymbol{q}_2 \cdot (\boldsymbol{r}_h - \boldsymbol{r}_2)} d\boldsymbol{q}_2, \quad (34)$$

$$V_{s}(\rho_{2h}) = \sum_{\boldsymbol{q}} \widetilde{V}_{s}^{-}(\boldsymbol{q}) \ e^{i\boldsymbol{q}\cdot(\boldsymbol{r}_{h}-\boldsymbol{r}_{2})}$$
$$= \frac{\mathcal{A}}{4\pi^{2}} \int \widetilde{V}_{s}^{-}(\boldsymbol{q}) \ e^{i\boldsymbol{q}\cdot(\boldsymbol{r}_{h}-\boldsymbol{r}_{2})} d\boldsymbol{q}, \qquad (35)$$

and

$$V_{s}(\rho_{12}) = \sum_{\boldsymbol{q}} \widetilde{V}_{s}^{+}(\boldsymbol{q}) \ e^{i\boldsymbol{q}\cdot(\boldsymbol{r}_{2}-\boldsymbol{r}_{1})}$$
$$= \frac{\mathcal{A}}{4\pi^{2}} \int \widetilde{V}_{s}^{+}(\boldsymbol{q}) \ e^{i\boldsymbol{q}\cdot(\boldsymbol{r}_{2}-\boldsymbol{r}_{1})} d\boldsymbol{q}, \qquad (36)$$

where the + and – signs denote the repulsive and attractive potentials. Inserting the relevant Fourier transforms of equations (25), (26), (33–36) into equations (30), (31) and (32) and performing the same type of calculations as for V_{scat}^{add} , we find:

$$V_{exch,1}^{eX} = -\mathcal{A} \int \widetilde{R}_{0,\kappa} (-\boldsymbol{k}_2 - \boldsymbol{q}) \widetilde{R}_{0,\kappa} (\boldsymbol{k}_2 + \gamma_h \boldsymbol{k}_{cm} + \boldsymbol{q}) \widetilde{V}_s(\mathbf{q}) d\boldsymbol{q},$$
(37)

$$V_{exch,2}^{eX} = -\mathcal{A}\widetilde{R}_{0,\kappa}(\boldsymbol{k}_2 + \gamma_h \boldsymbol{k}_{cm}) \int \widetilde{R}_{0,\kappa}(-\boldsymbol{k}_2 - \boldsymbol{q}) \widetilde{V}_s^{-}(\boldsymbol{q}) \, d\boldsymbol{q},$$
(38)

and

$$V_{exch,3}^{eX} = -\mathcal{A}\widetilde{R}_{0,\kappa}(\boldsymbol{k}_2) \int \widetilde{R}_{0,\kappa}(\boldsymbol{k}_2 + \gamma_h \boldsymbol{k}_{cm} - \boldsymbol{q}) \widetilde{V}_s^+(\boldsymbol{q}) d\boldsymbol{q}.$$
(39)

The exchange term, V_{exch}^{eX} , depends on the properties of each scattering partner: exciton binding energy, kinetic energies, effective masses of the electrons, hole and exciton. To obtain the exchange term for the exciton-hole scattering, one simply needs to swap the effective masses m_e and m_h where appropriate and change the overall sign.

A.2 Direct term

Finally, we show the main steps of the calculation of the direct term starting from equation (21). We write $V_{dir}^{eX} = V_{dir}^+ + V_{dir}^-$ and we need only to explicit calculations for V_{dir}^- as V_{dir}^+ has a similar structure. V_{dir}^- is the first of the two terms in equation (21):

$$V_{\rm dir}^{-} = \int d\boldsymbol{r}_1 d\boldsymbol{r}_2 d\boldsymbol{r}_h \ \phi_{\boldsymbol{k}_2 + \boldsymbol{k}_{cm}}^{\dagger}(\boldsymbol{r}_2) \Psi_{0,\kappa,\boldsymbol{0}}^{\dagger}(\boldsymbol{0},\rho_{1h}) \\ \times V_s(\rho_{2h}) \Psi_{0,\kappa,\boldsymbol{k}_{cm}}(\boldsymbol{R}_1,\rho_{1h}) \phi_{\boldsymbol{k}_2}(\boldsymbol{r}_2)$$
(40)

Using the explicit expressions of the electron plane wave and exciton wavefunction of Section 3 as well as the definitions of the Fourier transforms of equations (25) and (35), we find:

$$V_{dir}^{-} = \frac{1}{16\pi^4} \int d\mathbf{r}_1 d\mathbf{r}_2 d\mathbf{r}_h d\mathbf{q} d\mathbf{q}_1 \widetilde{R}_{0,\kappa}^2(\mathbf{q}) \widetilde{V}_s^{-}(\mathbf{q})$$
(41)

$$\times e^{i(\mathbf{k}_{cm}+\mathbf{q})\cdot\mathbf{r}_2} e^{i(\mathbf{q}_1-\gamma_e \mathbf{k}_{cm})\cdot\mathbf{r}_1} e^{-i(\mathbf{q}+\mathbf{q}_1+\gamma_h \mathbf{k}_{cm})\cdot\mathbf{r}_h}.$$

This 10-dimensional integral can be simplified using again the definition the δ -function given above:

$$V_{dir}^{-} = \mathcal{A} \widetilde{R}_{0,\kappa}^{2}(\gamma_{e} \boldsymbol{k}_{cm}) \widetilde{V}_{s}^{-}(\boldsymbol{k}_{cm}).$$
(42)

Doing the same calculations with V_{scat}^+ , equation (21) can be reduced to the following expression in the Fourier space:

$$V_{dir}^{eX}(\boldsymbol{k}_{cm}) = \mathcal{A}\left(\widetilde{R}_{0,\kappa}^{2}(\gamma_{e}\boldsymbol{k}_{cm})\widetilde{V}_{s}^{-}(\boldsymbol{k}_{cm}) + \widetilde{R}_{0,\kappa}^{2}(-\gamma_{h}\boldsymbol{k}_{cm}) \times \widetilde{V}_{s}^{+}(\boldsymbol{k}_{cm})\right).$$
(43)

Since the Fourier transforms of the interaction potential and the squared wavefunctions are radial functions, $V_{dir}^{eX}(\mathbf{k}_{cm})$ only depends on the modulus of the vector \mathbf{k}_{cm} . Combining equation (43) with the Fourier transform of equation (2), we obtain the final expression of the direct term of the exciton-electron scattering matrix elements, which reads

$$V_{dir}^{eX}(k_{cm},\kappa) = \frac{e^2}{2\epsilon_0\epsilon_r} \frac{\widetilde{R}_{0,\kappa}^2(\gamma_h k_{cm}) - \widetilde{R}_{0,\kappa}^2(\gamma_e k_{cm})}{k_{cm} + q_s}.$$
 (44)

Note that unlike the exchange term, the direct term only depends on the exciton properties: kinetic energy, binding energy and effective masses. We find that $V_{dir}^{hX}(k_{cm})$ is the exact opposite of $V_{dir}^{eX}(k_{cm})$. This is due to the fact that both free carriers wavefunctions are assumed to be plane waves.

Appendix B: Contribution of the exciton-electron direct scattering to photon emission

To calculate the contribution of the exciton-electron direct scattering to photon emission, R_{eX} , we start from

204

the evaluation of the discrete sum over all the vectors k_2 in equation (19). In this case $V_{scat}^{eX}(k_{cm}, k_2)$ reduces to $V_{dir}^{eX}(k_{cm})$ so that the scattering matrix element can be taken out of the sum over the vectors k_2 . To proceed, one can approximate the sum S:

$$S = \sum_{\boldsymbol{k}_2} \exp\left(-\beta \frac{\hbar^2 k_2^2}{2m_e}\right)$$
(45)

$$\times \delta \left(E_g - E_b^X + \frac{\hbar^2 k_{cm}^2}{2M} - \hbar\Omega - \frac{\hbar^2}{2m_e} (k_{cm}^2 + 2\boldsymbol{k}_{cm} \cdot \boldsymbol{k}_2)\right),$$

by a 2D integral:

$$S = \frac{\mathcal{A}}{4\pi^2} \int_{k_2^{max}}^{k_2^{max}} \int_0^{2\pi} dk_2 d\theta \ k_2 \exp\left(-\beta \frac{\hbar^2 k_2^2}{2m_e}\right)$$
(46)

$$\times \delta\left(E_g - E_b^X + \frac{\hbar^2 k_{cm}^2}{2M} - \hbar\Omega\right)$$
$$- \frac{\hbar^2}{2m_e} (k_{cm}^2 + 2\boldsymbol{k}_{cm} \cdot \boldsymbol{k}_2).$$

The argument of the δ function in equation (46), is of the form $X - Y \cos \theta$, where θ is the angle between the vectors \mathbf{k}_{cm} and \mathbf{k}_2 . The integral over θ , $I[\delta]$, can hence be calculated analytically:

$$\int_{0}^{2\pi} \delta(X - Y\cos\theta) \mathrm{d}\theta = \frac{2}{|Y\sin[\cos^{-1}X/Y]|}$$
(47)

if |X| < |Y|. We find:

$$I\left[\delta\right] = \frac{2}{\left|\frac{\hbar^2}{m_e}k_{cm}k_2\sin\left[\cos^{-1}\left(\frac{E_X-\hbar\Omega-\hbar^2k_{cm}^2/2m_e}{\hbar^2k_{cm}k_2/m_e}\right)\right]\right|},\tag{48}$$

where $X = E_X - \hbar\Omega - \hbar^2 k_{cm}^2 / 2m_e$, $Y = \hbar^2 k_{cm} k_2 / m_e$, and with the above condition on X and Y, the limits of the integral equation (46) are: $k_2^{min} = (E_X - \hbar\Omega - \hbar^2 k_{cm}^2/2m_e) m_e/\hbar^2 k_{cm}$ and $k_2^{max} \to \infty$. Using the identity $|\sin[\cos^{-1}\Theta]| = \sqrt{1 - \cos^2[\cos^{-1}\Theta]} = \sqrt{1 - \Theta^2}$ and combining equa-

tions (46) and (48) lead to:

$$S = \frac{\mathcal{A}}{2\pi^2} \int_{k_2^{min}}^{\infty} \frac{k_2 \exp\left(-\beta \frac{\hbar^2 k_2^2}{2m_e}\right) dk_2}{\sqrt{\frac{\hbar^4 k_{cm}^2 k_2^2}{m_e^2} - \left(E_X - \hbar\Omega - \frac{\hbar^2 k_{cm}^2}{2m_e}\right)^2}}.$$
 (49)

Note that the analytical calculation would stop at this stage if the full scattering matrix element $V_{scat}(k_{cm}, k_2)$ were considered, since it would explicitly appear in the above integral. In the case of *direct* scattering, V_{scat} only depends on k_{cm} and hence we may proceed with the analytical calculations as follows.

With two successive changes of variables: $K_2 = k_2^2$ and $K'_2 = K_2/k_2^{min^2}$, equation (49) becomes:

$$S = \frac{\mathcal{A}m_e k_2^{min}}{4\pi^2 \hbar^2 k_{cm}} \int_1^\infty \frac{\exp\left(-\beta \frac{\hbar^2 k_2^{min^2}}{2m_e} K_2'\right)}{\left(K_2' - 1\right)^{1/2}} \, dK_2'. \tag{50}$$

Considering the identity: $\int_{1}^{\infty} e^{-\mu x} (x - 1)^{-1/2} dx$ = $\sqrt{\pi/\mu} e^{-\mu}$, we find:

$$S = \frac{\mathcal{A}m}{4\pi^2\hbar^2 k_{cm}} \left(\frac{2\pi m_e}{\beta\hbar^2}\right)^{1/2} \exp\left(-\beta \frac{\hbar^2 k_2^{min^2}}{2m_e}\right).$$
(51)

Finally, inserting equation (51) into equation (19) and approximating the discrete sum over all the vectors k_{cm} by an integral lead to the expression of the emission rate, $R_{eX}(\hbar\Omega)$:

$$R_{eX}(\hbar\Omega) = \frac{\alpha(1-\alpha)N^2\sqrt{2\pi m_e\beta^3}}{M} \times \frac{4\pi\xi\hbar\Omega/E_g}{(1-\hbar^2\Omega^2/E_g^2)^2 + 4\pi\xi} \times \int_0^\infty dk_{cm} |V_{scat}^{eX}(k_{cm})|^2 \qquad (52)$$
$$\times e^{-\beta \left[\frac{\hbar^2k_{cm}^2}{2M} + \frac{m_e}{2\hbar^2k_{cm}^2} \left(E_g - E_b^X - \hbar\Omega - \frac{m_h}{m_e}\frac{\hbar^2k_{cm}^2}{2M}\right)^2\right]}.$$

The expression of $R_{hX}(\hbar\Omega)$ is simply obtained by swapping the effective masses m_e and m_h where appropriate.

References

- 1. M. Combescot, O. B.-Matibet, Phys. Rev. Lett. 93, 016403 (2004)
- 2. M. Combescot, O. B.-Matibet, R. Combescot, Phys. Rev. B 75, 174305 (2007)
- 3. C. Benoit à la Guillaume, J.M. Debever, F. Salvan, Phys. Rev. 177, 567 (1969)
- 4. H. Haug, S. Koch, Phys. Status Solidi (b) 82, 531 (1977)
- 5. S. Koch, H. Haug, G. Schmieder, W. Bohnert, C. Klingshirn, Phys. Status Solidi (b) 89, 431 (1978)
- 6. Y.-P. Feng, H.N. Spector, J. Phys. Chem. Solids 48, 593 (1987)
- 7. C.H. Henry, R.A. Logan, F.R. Merrit, J. Appl. Phys. 51, 3042 (1980)
- 8. S.S.-Rink, C. Ell, H. Haug, Phys. Rev. B 33, 1183 (1986)
- 9. J.I. Kusano, Y. Segawa, Y. Aoyagi, S. Namba, H. Okamoto, Phys. Rev. B 40, 1685 (1989)
- 10. J. Christen, D. Bimberg, Phys. Rev. B 42, 7213 (1990)
- 11. M. Gurioli, A. Vinattieri, M. Colocci, C. Deparis, J. Massies, G. Neu, A. Bosacchi, S. Franchi, Phys. Rev. B 44, 3115 (1991)
- 12. P. Blood, A.I. Kucharska, J.P. Jacobs, K. Griffiths, J. Appl. Phys. 70, 1144 (1991)
- 13. Hot carriers in semiconductors nanostructures: physics and applications edited by J. Shah (Academic Press, San Diego, 1992)
- 14. P.W.M. Blom, P.J. van Hall, C. Smit, J.P. Cuypers, J.H. Wolter, Phys. Rev. Lett 71, 3878 (1993)
- 15. I. Galbraith, S.W. Koch, J. Crystal Growth. 159, 667 (1996)
- 16. S. Nüsse, P.H. Bolivar, H. Kurz, V. Klimov, F. Levy, Phys. Rev. B 56, 4578 (1997)
- 17. M. Kira, F. Jahnke, S.W. Koch, Phys. Rev. Lett. 81, 3263 (1998)

The European Physical Journal B

- M. Kira, F. Jahnke, W. Hoyer, S.W. Koch, Prog. Quantum Electron. 23, 189 (1999)
- 19. I. Galbraith et al., Phys. Rev. B **71**, 073302 (2005)
- S. Chatterjee, C. Ell, S. Mosor, G. Khitrova, H.M. Gibbs, W. Hoyer, M. Kira, S.W. Koch, J.P. Prineas, H. Stolz, Phys. Rev. Lett. **92**, 067402 (2004)
- J. Szczytko, L. Kappei, J. Berney, F.M-Genoud, M.T. Portella-Oberli, B. Deveaud, Phys. Rev. B 71, 195313 (2005)
- M. Nakayama, H. Tanaka, M. Ando, T. Uemura, Appl. Phys. Lett. 89, 031909 (2006)
- 23. R. Kubo, J. Phys. Soc. Jpn 12, 570 (1957)
- 24. P.C. Martin, J. Schwinger, Phys. Rev. 115, 1342 (1959)
- W. Kraeft, K. Killiman, D. Kremp, Phys. Status Solidi (b) 72, 461 (1975)
- R. Zimmermann, H. Stolz, Phys. Status Solidi (b) 131, 151 (1985)
- W. Kraeft, D. Kremp, W. Ebeling, G. Röpke, *Quantum Statistics of Charged Particle Systems* (Plenum, New York 1986)

- 28. R. Zimmermann, Many-particle theory of highly excited semiconductors (Teubner, Berlin, 1988)
- 29. M.E. Portnoi, I. Galbraith, Phys. Rev. B 58, 3963 (1998)
- 30. M.E. Portnoi, I. Galbraith, Phys. Rev. B 60, 5570 (1999)
- V.V. Nikolaev, M.E. Portnoi, Superlatt. Microstruct. 43, 460 (2008)
- 32. A. Kavokin, G. Malpuech, *Cavity polaritons*, Chap. 4 (Elsevier, 2003)
- 33. F. Calogero, Variable Phase Approach to Potential Scattering (Academic Press, 1967)
- 34. K. Huang, Statistical Mechanics (John Wiley & Sons 1987)
- 35. F. Stern, W.E. Howard, Phys. Rev. 163, 816 (1967)
- M. Abramovitz, I.A. Stegun, Handbook of Mathematical Functions (Dover Publication, New York, 1972)
- I.S. Gradshteyn, I.M. Ryzhik, Table of Integrals, Series, and Products (Academic Press, New York, 1980)
- 38. G. Ramon, A. Mann, E. Cohen, Phys. Rev. B 67, 045323 (2003)